

Smart Home for Elderly People System Model & Design 31.08.2009



HOPE Project

AAL-2008-1-099 Smart Home for Elderly People

Project Presentation V1

Report Version: 1

Report Preparation Date: 31.08.2009

Classification: Restricted

Partner Responsible: Rtel sa

Contract Start Date: 07.07.2009

Project Coordinator: Rtel sa, Greece

Partners: Forus Srl, Italy

Cetemmsa Technology Centre, Spain

Citic Foundation, Spain

Kmop Organization, Greece

I2s sa, Greece Tracs srl, Italy Forus srl, Italy



Project funded by the Ambient Assisted Living Joint Programme with the financial support of the European Community and 20 European Member States

HOPE AAL-2008-1-099 Page 1 of 14



Table of contents

1	Introduction	4
2	The official HOPE site	5
3	User Interface	c
	The HOPE Leaflet	
5	The HOPE Poster	18
6	Conclusion	10



Smart Home for Elderly People System Model & Design 31.08.2009

Table of figures

Figure 1-1 Home page of the official site	5
Figure 1-2 Site map of the official site	t
Figure 1-3 Contact form of the official site	
Figure 1-4 Private Section tab of the official site	8
Figure 2-1 Login Page	9
Figure 3-1 The HOPE leaflet	10
Figure 3-1 The inner side of the HOPE leaflet	12
Figure 4-1 The HOPF poster	13



1 Introduction

At the present document the dissemination plan of the HOPE project is going to be presented. Until now several different media types such as the Internet, posters and leaflets have been used in order to keep the potential customers of the HOPE system informed about the progress of the whole system. In this way, people have the chance to acquire information about the technology that is used for the implementation of the system, the procedure that is followed before, during, and after the installation and the ways in which the system interacts with the patient and his relatives.

Until now the dissemination plan consists of four different media types:

- the official site of the HOPE project (http://www.hope-project.eu/index.asp)
- the user interface
- the HOPE leaflet
- the HOPE poster

Detailed elaboration on each one of them is following.

HOPE AAL-2008-1-099 Page 4 of 14



2 The official HOPE site

The part of the dissemination plan that was implemented first, was the official site of the HOPE project. In Figure 1-1 the home banner page of this site (http://www.hope-project.eu/index.asp) is shown. Through this page the user will be able to acquire information about the latest news of the project, watch the video about how the whole system works, and participate to the polls that help the consortium to improve the system.



Figure 1-1: Home Banner page of the official site

HOPE AAL-2008-1-099 Page **5** of **14**



In Figure 1-2 the Site Map that will be developed is presented. Through this presentation of the contents of the site, the user will access to the information he wants easily and quickly.

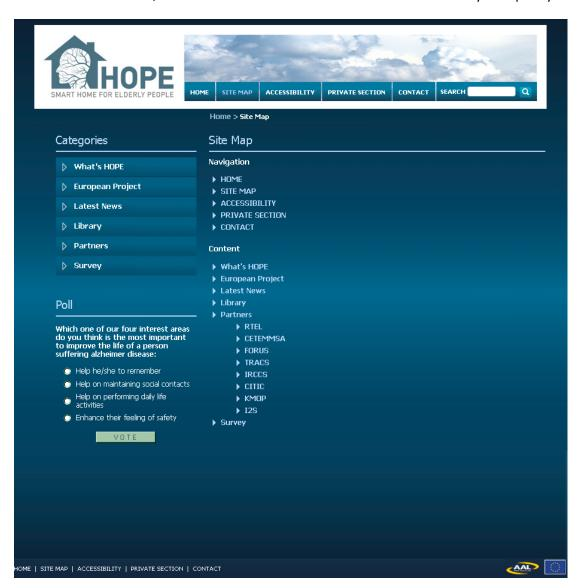


Figure 1-2: Site map of the official site

HOPE AAL-2008-1-099 Page 6 of 14



In Figure 1-3 there is the Contact Form that the user who is interested in the HOPE project must fill in, in order to contact the administrator of the project.

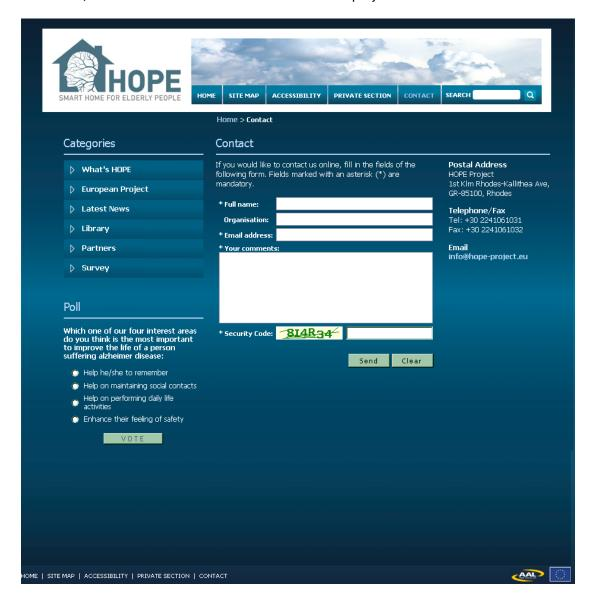


Figure 1-3: Contact form of the official site

HOPE AAL-2008-1-099 Page **7** of **14**



In Figure 1-4 there is the page where the Private Section tab redirects the user. In this page the user has to type his unique User Name and Password in order to login to the user interface where confidential information is included. This page is used by the relatives and the doctors of the patients to get informed about the patient's health and the environmental conditions in the house.

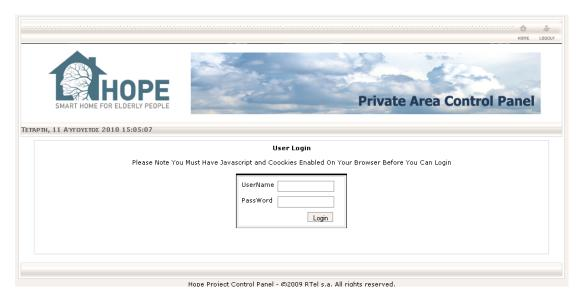


Figure 1-4: Private Section tab of the official site

HOPE AAL-2008-1-099 Page **8** of **14**



3 The User Interface

The User Interface is designed to be used by certain groups of people, involved in the HOPE project, meaning the administrator, the doctors and the relatives. As it can be seen in Figure 2-1, the system requires a unique username and password in order to let the user have access to the confidential information included in the next pages. The username and the password, encrypts the privileges that each user has, and in this way it "unlocks" only the pages he has the permission to visit.



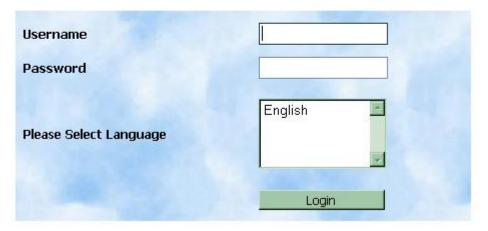


Figure 2-1: Login Page

HOPE AAL-2008-1-099 Page **9** of **14**



4 The HOPE leaflet

HOPE Project consortium partners will participate in the AAL Forum that will place in Vienna September 28th to October 1st 2009. During the forum, the consortium will present the project to forum guests by distributing the HOPE leaflet and presenting the HOPE poster, and exchanged ideas for its improvement and targets.

HOPE AAL-2008-1-099 Page **10** of **14**






Figure 3-1: The HOPE leaflet

HOPE AAL-2008-1-099 Page **11** of **14**





Figure 3-2: The inner side of the HOPE leaflet

HOPE AAL-2008-1-099 Page **12** of **14**



5 The HOPE poster




Figure 4-1: The HOPE poster

HOPE AAL-2008-1-099 Page **13** of **14**



Smart Home for Elderly People System Model & Design 31.08.2009

6 Conclusion

All things considered, the HOPE consortium has used most of the types of media in order to start disseminating the HOPE system and informing the people about its capabilities and its usage. A web page will be developed where the latest news of the consortium can be found. Moreover, a User interface which supplements the demo installations has been created, and will be used by the doctors and the patients' relatives. Additional to the internet based applications, the HOPE consortium has developed the HOPE leaflet and a poster that will presented during the AAL Forum that will take place in Vienna on September 28th to October 1st 2009.

HOPE AAL-2008-1-099 Page **14** of **14**