

Deliverable: D5.5 Release Candidate

Responsible partner: Take The Wind, Pedro Pinto

Additional contributors: Take The Wind , Ana Macedo, Ricardo Seco

Version: 1.1 Due Date: 30 April 2017

Disclaimer: This document contains description of the Give&Take project findings, work and products. Certain parts of it might be under partner Intellectual Property Right (IPR) rules so, prior to using its content please contact the consortium head for approval. The authors of this document have taken any available measure in order for its content to be accurate, consistent and lawful. However, neither the project consortium as a whole nor the individual partners that implicitly or explicitly participated in the creation and publication of this document hold any sort of responsibility that might occur as a result of using its content.

This publication has been produced with the assistance of the European Union under the AAL Joint Programme. The content of this publication is the sole responsibility of the Give&Take consortium and can in no way be taken to reflect the views of the European Union.



Table of Contents

3ackground
Relations to workpackage(s), task(s) and other deliverable(s)
Content
Concerns5
Appendices
Appendix 1: Architecture Diagram6
Appendix 2: Database model
Appendix 3: Community - All activities
Appendix 4: Community – Conversations9
Appendix 5: Community – Requests & Offers 10
Appendix 6: Community - Events 11
Appendix 7: Community – Resources 12
Appendix 8: Community – Administer 13
Appendix 9: Community – Dashboard 14
Appendix 10: Community – Rules and Guidelines15
Appendix 11: Owner's page16
Appendix 12: Create Community17
Appendix 13: Back-office – Owner management
Appendix 14: Backoffice – Feedback management 19

Background

In the Give&Take project, Workpackage 5 (WP5) defines the development of the software infrastructure, user interface and web application.

Relations to workpackage(s), task(s) and other deliverable(s)

The Give&Take platform enables senior citizens to reciprocally exchange services, creating new opportunities for the elderly to contribute to society as volunteers and caregivers in their local communities.

This deliverable is related to deliverables 5.3 (specification of user-interfaces) and 5.6 (Quality assurance report) since all these elements are an integrating part of the software development process.

Content

The Give&Take platform was developed using the Yii2 PHP framework and has a complex database model with several relations (appendices 1 and 2).

This platform (appendices 1 and 3), which requires registration, allows users to search for open or closed communities and to join (open communities) or request to join (closed communities) those communities. Once registered and signed up in a community users can share:

- Conversations messages between all members of the community. Users can also comment these conversations and have the possibility to add and edit their own conversations (appendix 4);
- Requests & offers users can ask for services or offer themselves to perform tasks for others. Users have the possibility to add and edit their own requests & offers, or add comments to requests & offers posted by them or by other community members (appendix 5);
- 3. Events users can share events with all members of the community and check the list of participants of each event. Users have the possibility to add and edit their own events, or add comments to events created by them or by other community members (appendix 6);
- 4. Resources users can provide all kinds of materials/equipment/spaces for others to use in a specific schedule. Users can check the available timeslot they can request for the resource in a calendar. They also have the possibility to add and edit their own resources, or add comments to resources created by them or by other community members (appendix 7).

Additionally, there are other areas available for users on the options menu, but their access/visibility depends on their roles:

- 1. Administer the community's administration page, where the administrator can manage the users that belong to the community and their roles (appendix 8);
- 2. Dashboard displays metrics about the communities' activities over time (appendix 9);
- 3. Rules and Guidelines edit the rules and guidelines for a specific community (appendix 10);
- 4. Owner's communities allows access to a page where the user can check which communities belong to the same owner (communities that belong to that same owner as the community the user is checking) (appendix 11);
- Create Community users who have this option, can create new communities and set up the name, description, address and country, categories, users and roles of that community (appendix 12).

Concerning the roles of each community, they are divided in 4 main roles (after login):

- Member is a registered user that can join or leave communities; post and comment conversations, requests & offers, and events; and add items to the resources. The member can also view information about coordinators, managers and other members that belong to a specific community he/she belongs to;
- Manager is a member with some administration privileges. Besides the actions of a member, the manager can manage members and resources, edit rules and guidelines and moderate conversations and comments;
- 3. Coordinator is a member with more administration privileges than a manager. In addition to the manager privileges, the coordinator can manage communities, managers, categories and aliases for the community roles;
- 4. Owner owns the council (group of communities). The owner can only add conversations, manage coordinators, define categories to the communities he/she owns and customize the owner page (page with a list of communities he/she owns and the latest activity in them);

Also, all users can access their profile and edit all the information they find relevant about themselves, send feedback about the platform, search for communities or members, check the list of communities he/she belongs to and check the activity in those communities.

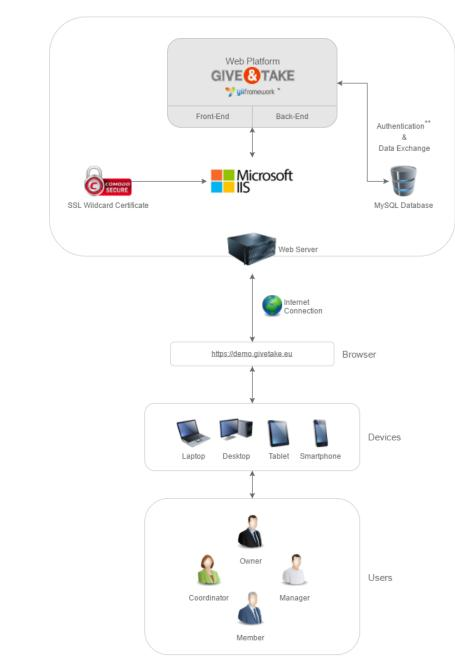
The Give&Take platform also has another administration area that allows super administrators to perform low level administration tasks such as managing owners (appendix 13) and feedback that is sent by the users (appendix 14).

Concerns

One of the main difficulties during the development stage was due to the platform being a prototype. Since the conceptual nature of the platform was built along the way, based on the empirical learning obtained during the living labs, we had to perform several redesigning changes to the UI and functionalities in order to fine-tune the platform.

Another difficulty encountered during the development of the platform was an issue related to the search for nearby communities. In order to use this feature, due to some browser restrictions, we had to configure the platform to use an HTTPS certificate so that we could physically locate the person who is accessing the platform and display the nearby communities.

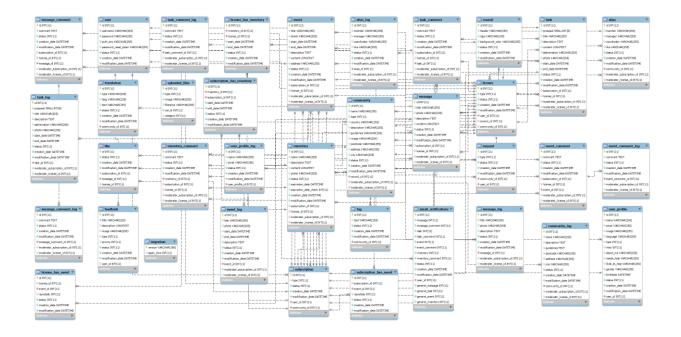
Appendices



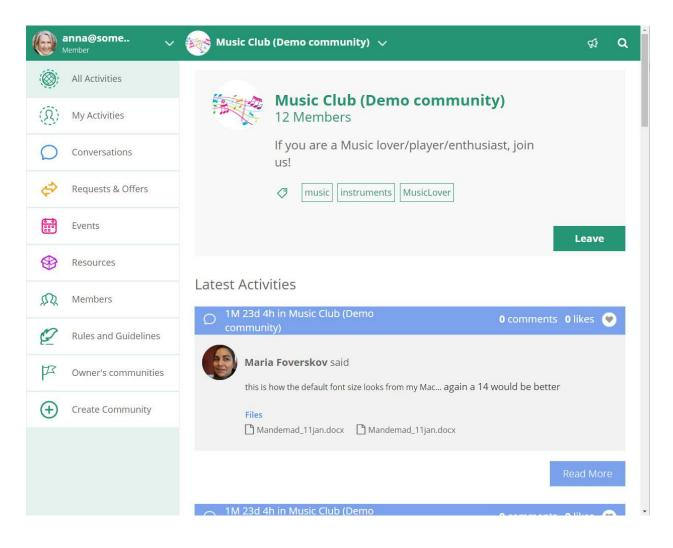
Appendix 1: Architecture Diagram

* The platform is based on the Yii 2.0 PHP Framework (http://www.yiiframework.com/)
** The platform uses the Yii 2.0 Framework authentication methods (http://www.yiiframework.com/doc-2.0/guide-security-authentication.html) which uses password encryption (http://www.yiiframework.com/doc-2.0/guide-security-passwords.html).

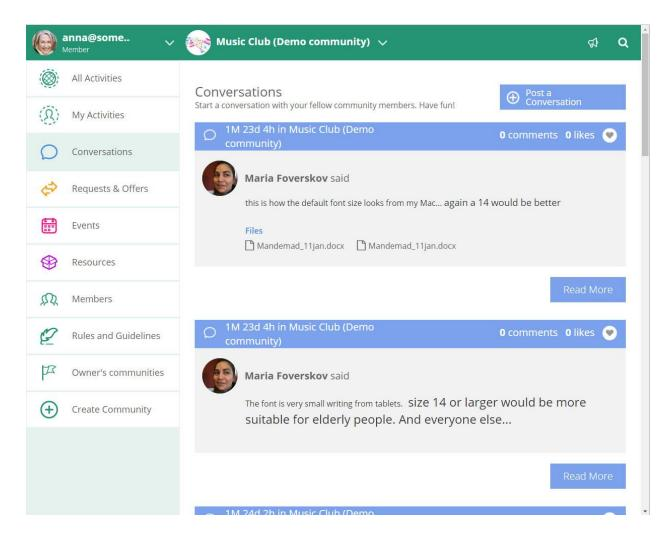
Appendix 2: Database model



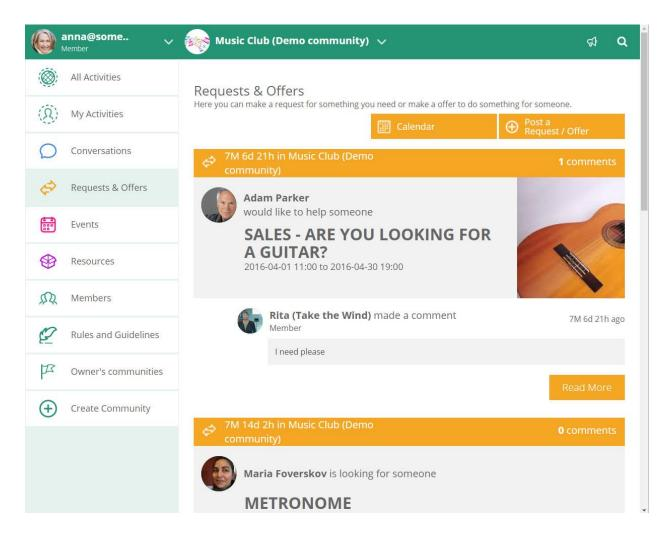
Appendix 3: Community - All activities



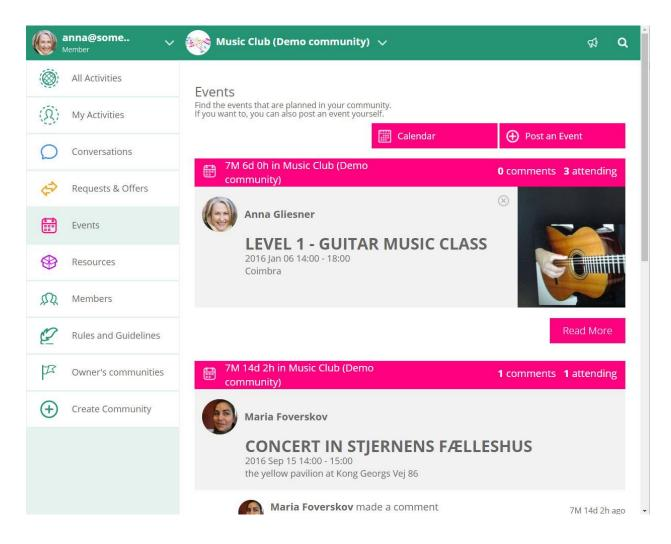
Appendix 4: Community – Conversations



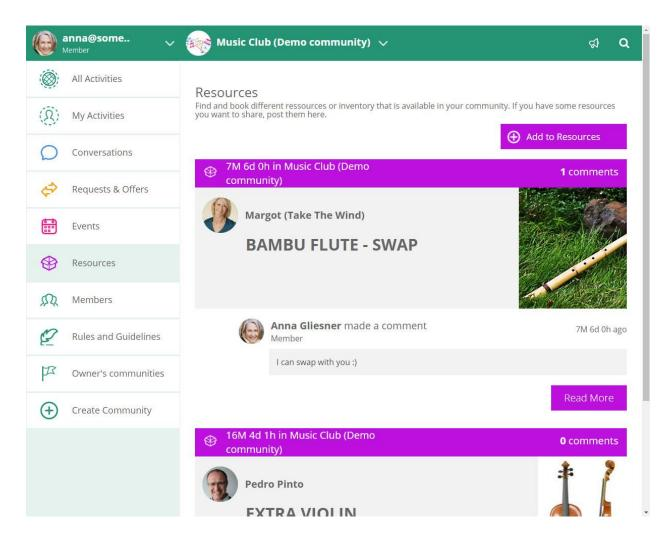
Appendix 5: Community – Requests & Offers



Appendix 6: Community - Events



Appendix 7: Community – Resources



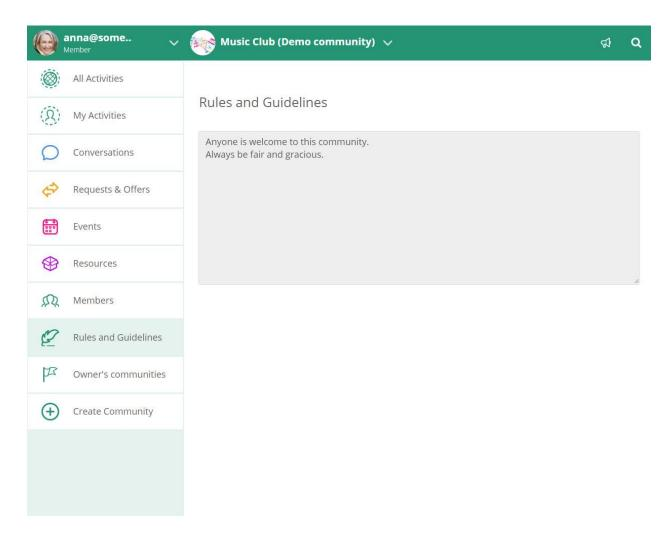
Appendix 8: Community – Administer

	anna@some 🗸 🗸	Consortium G&T	~			Ŕ	ł	۹
0	All Activities							
<u>(ĝ</u>)	My Activities	Administer			Ð	Add Member		
D	Conversations	Member	Manager		Coordinator	Owner		
4	Requests & Offers	Show 10 • entries				Search:		
	Events	User		↓ <u>n</u>	Actions		11	
⊕	Resources	Julia Loup			Delete			
	Administer	Line Mulvad			Delete			
Ø	Dashboard	Lone Malmbo	rg		Delete			
Ø	Rules and Guidelines	R Maja			Delete			
P2	Owner's communities	Pedro Pinto			Delete			
\oplus	Create Community	Thomas Binde	er		Delete			
		Showing 1 to 6 of 6 entries			Lancas de lanco	Previous 1 N	ext	

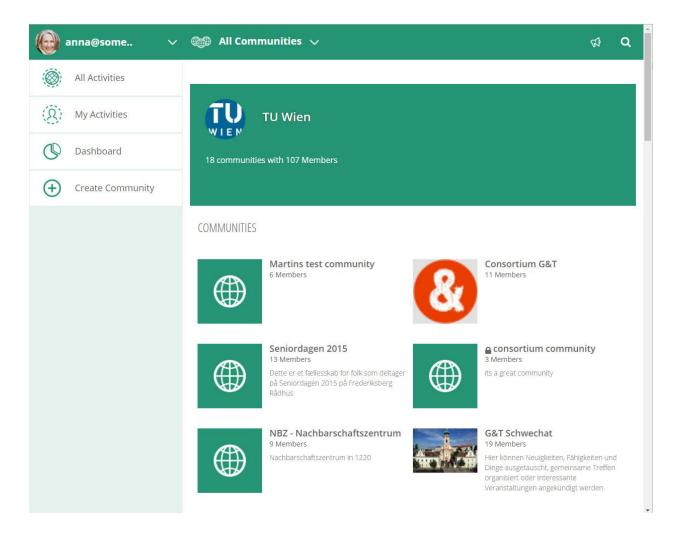
Appendix 9: Community – Dashboard

	anna@some Coordinator	~ (Consortium G&T 🗸))	୍ଷ ଅ	۹
	All Activities					
(8)	My Activities		Dashboard			
D	Conversations		Consortium G&T			
5	Requests & Offers		Members 11 Male 0 Female 4 Average Age 32			
6 000 000	Events					
⊕	Resources		by Month 💙 🤇 2017-04-01 - 2017-05-01 >			
	Administer		1.0			
Ø	Dashboard		0.5			
Ø	Rules and Guidelines					
P	Owner's communities		0.0			
Ð	Create Community		-0.5			
			-1.0 6 12 18 24 30			

Appendix 10: Community – Rules and Guidelines



Appendix 11: Owner's page



Appendix 12: Create Community

0	anna@some ~	Music Club (Demo community) 🗸	\$7	۹	
	All Activities				
<u>(8</u>)	My Activities	Setting a Community		20	
D	Conversations	Steps 1 2 3 4			
4	Requests & Offers				
	Events	Select an organisation			
⊕	Resources	Name of the Community			
R	Members	Description of the Community			
Q	Rules and Guidelines				
P	Owner's communities	Select a community type	~		
Ð	Create Community	Insert Tag			
		ලි Upload			
		Select a country	\sim		7

Admin TTW 🗸						
Owners	Owners					Add Owner
W CONSIGN		entries	11 Name		Actions	Search:
	50	ricardoseco@takethewind.com		TU Wien	Edit	Disable
	75	Socialsquare		Socialsquare	Edit	Disable
	76	Ældresagen Frederiksberg	0	Ældresagen Frederiksberg	Edit	Disable
	97	TTW	Я	Take The Wind	Edit	Disable
	98	Admin ie11	-	Council ie11	Edit	Disable
	101	Stjernen	Я	AKB Stjernen	Edit	Disable
	102	Give&Take foundation		Martin christensen	Edit	Enable
	103	Socialsquare alumni		Socialsquare alumni	Edit	Disable
	104	Admin	Я	Ældresagen Frederiksberg IT	Edit	Enable

Appendix 13: Back-office – Owner management

Appendix 14: Backoffice – Feedback management

Owners													
Feedback	Feed	dback								\oplus	Add Feedback		
	Show	10 v entries									Search:		
	ld . †	Title	Description 11	image 🗍	Type	Priority 1	Status 1	Creation Date ↓↑	Modification Date ↓	User Id ↓†	Actions		
	75	all communities button	I can't see all communities but just commonroom. how can I make a connection between other communities and commonroom.		User Feedback	Low	Open	2017-03-26 21:37:02	2017-03-26 21:37:02	319	Edit		
	74	NICHT EINFACH "EINZUSTEIGEN"	Wie kommt man jemals wieder "normal" in G&T hinein. Das Tablet troct allen Versuchen, mit mittlerweile diversesten Passwortern "einzusteigen". Wie ihr anhand des Fotos erkennt, ist nicht nur Rosi, um deren Tablet es sich handelt, sondern auch ich vollkommen verzweifelt. Bitte um Aufklarung , sonst hilt uns nur noch Hochprozentiges !!! 2x Baba	1489160919805.jpg	User Feedback	Low	Open	2017-03-10 15:48:41	2017-03-10 15:48:41	128	Edit		
	73	Foto af Fru Heises-kager	Her er foto af dine gode småkager.	1486647239465.jpg	User Feedback	Low	Open	2017-02-09 13:34:00	2017-02-09 13:34:00	287	Edit		
	72	Kalenderfunktion	Under begivenheder bør den enkelte begivenhed automatisk fremkomme i dato-orden. F.e.s ligger den forste begivenhed sidst i rækken . Og begivenhed n.2 midt i rækken af begivenheder.		User Feedback	Low	Open	2017-02-09 13:24:04	2017-02-09 13:24:04	286	Edit		